

# **Benchmark Rates Liquidity Monitor**

January 2022 | Issue 12

This is the final edition of the Benchmark Rates Liquidity Monitor.

ESTR trading volumes recovered in January, but not as much as EURIBOR did. SOFR trade count increased significantly and for the first time overtook USD LIBOR trade count. GBP LIBOR and JPY LIBOR transitions are now completed; however, some marginal trades were still observed in January post LIBOR cessation.

## **EUR**

ESTR monthly trading volumes in January increased to 1,700bln, all time high figure. (**Chart 1**) according to the Swapsinfo data. EURIBOR volumes moved higher at a faster rate and reached 7,400 bln. USD. Monthly trade count came back to November 2021 levels for both rates: 5,000 and 45,000 respectively (**Chart 2**). EONIA and ESTR to EURIBOR trade count ratios continue slowly trending higher in 5Y+ tenors in the 10% - 20% range (**Chart 10**).

## **GBP**

The transition from GBP LIBOR to SONIA in the GBP is completed. Nevertheless, in January 2022 there were still 4bln. USD notional and 25 trades in GBP LIBOR reported according to the Swapsinfo data.

# **USD**

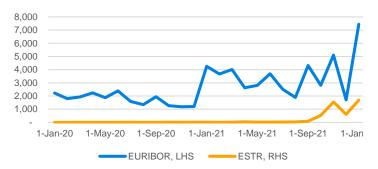
January 2022 marked the end of publishing the lesser-used USD LIBOR settings while the remaining USD LIBOR settings will continue to be published until June 2023. This month U.S. regulator-imposed restrictions on the new use of USD LIBOR, with limited exemptions for unwinds, novations and trades that reduce the USD LIBOR risk of a contract that was entered into on or prior to January 2022. With that SOFR trade volumes and trade count accelerated to new records along with an uptick in LIBOR trades as market participants transacted to reduce their LIBOR exposure (**Charts 5 and 6**). As liquidity in SOFR accelerated in the second half of 2021, market participants have shifted away from Fed Funds into SOFR (**Charts 17 and 18**).

# **JPY**

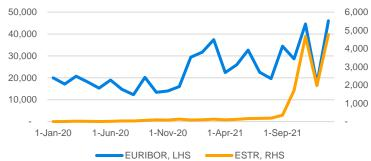
For the JPY LIBOR market, the transition from JPY LIBOR to TONA is now completed. Like the GBP market, in January 2022, there were still 1bln. USD notional and 26 trades in JPY LIBOR reported according to the Swapsinfo data.

## IRS AND OIS TOTAL LIQUIDITY

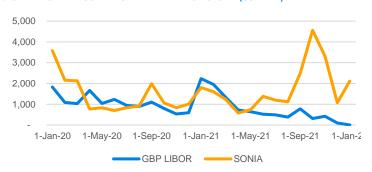
#### 1: EURIBOR AND ESTR MONTHLY TRADING VOLUME (USD BLN)



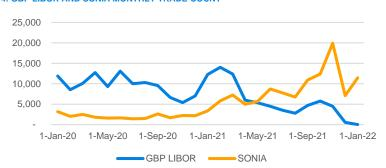
## 2: EURIBOR AND ESTR MONTHLY TRADE COUNT



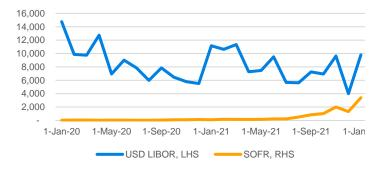
#### 3: GBP LIBOR AND SONIA MONTHLY TRADING VOLUME (USD BLN)



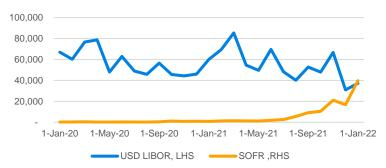
#### 4: GBP LIBOR AND SONIA MONTHLY TRADE COUNT



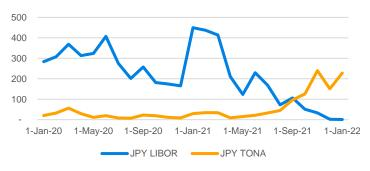
# 5: USD LIBOR AND SOFR MONTHLY TRADING VOLUME (USD BLN)



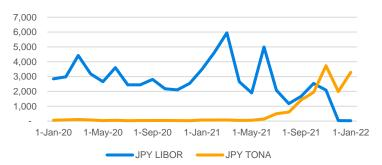
## 6: USD LIBOR AND SOFR MONTHLY TRADE COUNT



# 7: JPY LIBOR AND TONA MONTHLY TRADING VOLUME (USD BLN)

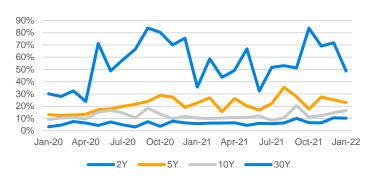


## 8: JPY LIBOR AND TONA MONTHLY TRADE COUNT

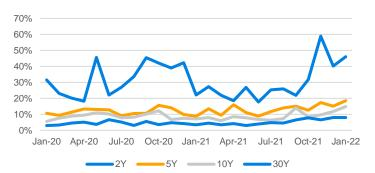


#### IRS AND OIS LIQUIDITY PER TENOR

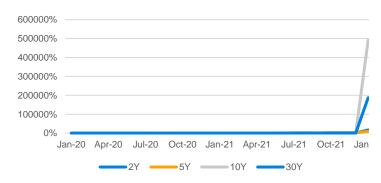
#### 9: ESTR OIS TO EURIBOR IRS MONTHLY VOLUME RATIO



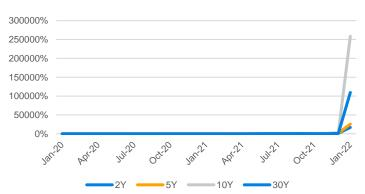
# 10: ESTR OIS TO EURIBOR IRS MONTHLY TRADE COUNT RATIO



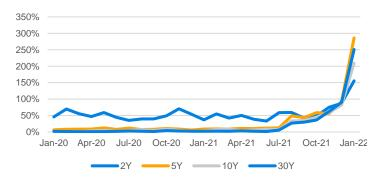
#### 11: SONIA OIS TO GBP LIBOR IRS MONTHLY VOLUME RATIO



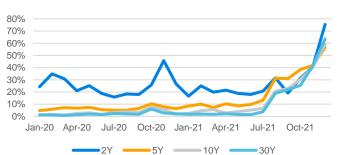
### 12: SONIA OIS TO GBP LIBOR IRS MONTHLY TRADE COUNT RATIO



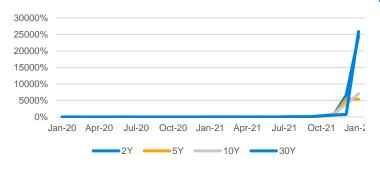
# 13: OIS TO USD LIBOR IRS MONTHLY VOLUME RATIO



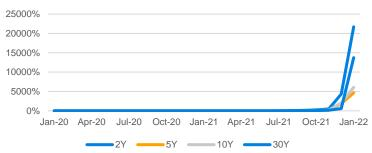
#### 14: OIS TO USD LIBOR IRS MONTHLY TRADE COUNT RATIO



## 15: OIS TO JPY LIBOR IRS MONTHLY VOLUME RATIO

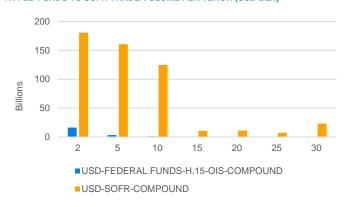


## 16: OIS TO JPY LIBOR IRS MONTHLY TRADE COUNT RATIO

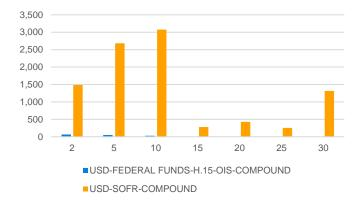


# **USD OIS LIQUIDITY - JANUARY 2022**

# 17: FED FUNDS VS SOFR TRADE VOLUME PER TENOR (USD BLN)



# 18: FED FUNDS VS SOFR TRADE COUNT PER TENOR



#### MILLIMAN BENCHMARK RATES LIQUIDITY MONITOR

#### Disclaimers

The information, products, or services described or referenced herein are intended to be for informational purposes only. This material is not intended to be a recommendation, offer, solicitation or advertisement to buy or sell any securities, securities related product or service, or investment strategy, nor is it intended to be to be relied upon as a forecast, research or investment advice.

The products or services described or referenced herein may not be suitable or appropriate for the recipient. Many of the products and services described or referenced herein involve significant risks, and the recipient should not make any decision or enter into any transaction unless the recipient has fully understood all such risks and has independently determined that such decisions or transactions are appropriate for the recipient. Investment involves risks. Any discussion of risks contained herein with respect to any product or service should not be considered to be a disclosure of all risks or a complete discussion of the risks involved. Investing in foreign securities is subject to greater risks including: currency fluctuation, economic conditions, and different governmental and accounting standards.

The recipient should not construe any of the material contained herein as investment, hedging, trading, legal, regulatory, tax, accounting or other advice. The recipient should not act on any information in this document without consulting its investment, hedging, trading, legal, regulatory, tax, accounting and other advisors. Information herein has been obtained from sources we believe to be reliable but neither Milliman Financial Strategies B.V. ("MFS B.V.") nor its parents, subsidiaries or affiliates warrant its completeness or accuracy. No responsibility can be accepted for errors of facts obtained from third parties.

The materials in this document represent the opinion of the authors at the time of authorship; they may change, and are not representative of the views of MFS B.V. or its parents, subsidiaries, or affiliates. MFS B.V. does not certify the information, nor does it guarantee the accuracy and completeness of such information. Use of such information is voluntary and should not be relied upon unless an independent review of its accuracy and completeness has been performed. Materials may not be reproduced without the express consent of MFS B.V.

For financial professional use only. Not intended for public distribution.



Milliman is among the world's largest providers of actuarial and related products and services. The firm has consulting practices in life insurance and financial services, property & casualty insurance, healthcare, and employee benefits. Founded in 1947, Milliman is an independent firm with offices in major cities around the globe.

milliman.com

For more information, please contact your Milliman consultant.

© 2022 Milliman, Inc. All Rights Reserved. The materials in this document represent the opinion of the authors and are not representative of the views of Milliman, Inc. Milliman does not certify the information, nor does it guarantee the accuracy and completeness of such information. Use of such information is voluntary and should not be relied upon unless an independent review of its accuracy and completeness has been performed. Materials may not be reproduced without the express consent of Milliman.